# Peer

# No evidence for negative impacts of acute sulfoxaflor exposure on bee olfactory conditioning or working memory

Harry Siviter<sup>\*</sup>, Alfie Scott<sup>\*</sup>, Grégoire Pasquier, Christopher D. Pull, Mark J.F. Brown and Ellouise Leadbeater

School of Biological Sciences, Royal Holloway University of London, Egham, UK These authors contributed equally to this work.

# ABSTRACT

Systemic insecticides such as neonicotinoids and sulfoximines can be present in the nectar and pollen of treated crops, through which foraging bees can become acutely exposed. Research has shown that acute, field realistic dosages of neonicotinoids can negatively influence bee learning and memory, with potential consequences for bee behaviour. As legislative reassessment of neonicotinoid use occurs globally, there is an urgent need to understand the potential risk of other systemic insecticides. Sulfoxaflor, the first branded sulfoximine-based insecticide, has the same mode of action as neonicotinoids, and may potentially replace them over large geographical ranges. Here we assessed the impact of acute sulfoxaflor exposure on performance in two paradigms that have previously been used to illustrate negative impacts of neonicotinoid pesticides on bee learning and memory. We assayed whether acute sulfoxaflor exposure influences (a) olfactory conditioning performance in both bumblebees (Bombus terrestris) and honeybees (Apis mellifera), using a proboscis extension reflex assay, and (b) working memory performance of bumblebees, using a radial-arm maze. We found no evidence to suggest that sulfoxaflor influenced performance in either paradigm. Our results suggest that despite a shared mode of action between sulfoxaflor and neonicotinoidbased insecticides, widely-documented effects of neonicotinoids on bee cognition may not be observed with sulfoxaflor, at least at acute exposure regimes.

Accepted 29 May 2019 Published 12 August 2019 Corresponding author

Submitted 18 March 2019

Harry Siviter, harry.siviter.2016@live.rhul.ac.uk

Academic editor Todd Anderson

Additional Information and Declarations can be found on page 15

DOI 10.7717/peerj.7208

Copyright 2019 Siviter et al.

Distributed under Creative Commons CC-BY 4.0

**OPEN ACCESS** 

Subjects Animal Behavior, Conservation Biology, Entomology, Ecotoxicology, Environmental Impacts

**Keywords** Sulfoxaflor, Bumblebees, Neonicotinoid, Radial-arm maze, Spatial-working memory, Sulfoximine, Insecticide, Honeybee, Memory

# **INTRODUCTION**

Bees provide vital pollination services for both wild flowers and commercial crops (*Rader et al., 2016; Fijen et al., 2018*), so localised declines in domestic honey bee populations and both localised and global range reductions of certain bumblebee species have led to suggestions that a global pollination crisis could be imminent (*Biesmeijer et al., 2006; Colla & Packer, 2008; Aizen & Harder, 2009; Williams & Osborne, 2009; Potts et al., 2010; Cameron et al., 2011; Kerr et al., 2015; Goulson et al., 2015*). Although the intensification

of agriculture, habitat loss, global warming and pathogen exposure have all been linked with bee declines (Brown & Paxton, 2009; Winfree et al., 2009; Cameron et al., 2011; Kerr et al., 2015; Goulson et al., 2015; Samuelson et al., 2018), particular attention has focused on the impact of agrochemicals. A key focus of research has been to understand the impact of neonicotinoid-based insecticides on bees (Whitehorn et al., 2012; Godfray et al., 2014; Godfray et al., 2015; Stanley et al., 2015a; Rundlöf et al., 2015; Goulson et al., 2015; Kessler et al., 2015; Woodcock et al., 2016; Woodcock et al., 2017; Baron, Raine & Brown, 2017b; Baron et al., 2017a; Tsvetkov et al., 2017; Main et al., 2018; Arce et al., 2018; Siviter et al., 2018b), leading to controversy worldwide and in some cases, legislative reassessment of their use. Sulfoximine-based insecticides, which share a mode of action with neonicotinoids as selective agonists of Nicotinic Acetyl Choline Receptors (NAChRs) (Zhu et al., 2011; Sparks et al., 2013), are a more recent entry to the insecticide market, and are currently approved for use in 81 countries around the world. In a recent horizon-scanning exercise involving 72 pollination biologists, sulfoximines were highlighted as an emerging potential threat to pollinators, based on a lack of knowledge regarding their sub-lethal effects (Brown et al., 2016).

Sulfoxaflor, the first branded sulfoximine-based insecticide, can negatively impact bumblebee colony fitness, reducing worker production and subsequent reproductive output (Siviter, Brown & Leadbeater, 2018a), and so the effects are comparable to those observed with neonicotinoids (Whitehorn et al., 2012; Rundlöf et al., 2015). A plethora of research on neonicotinoids has linked small sub-lethal effects on bee behaviour at the individual level to major impacts at the colony level, with neonicotinoid exposure influencing bee foraging success and motivation, (Gill, Ramos-Rodriguez & Raine, 2012; Feltham, Park & Goulson, 2014; Gill & Raine, 2014; Arce et al., 2017; Lämsä et al., 2018; Muth & Leonard, 2019), homing success (Henry et al., 2012; Fischer et al., 2014), brood care and thermoregulation (Crall et al., 2018). One way in particular that neonicotinoids may influence bee behaviour is through impacts on bee cognition, and a recent meta-analysis has confirmed the detrimental effects of insecticide exposure on learning and memory at acute and field realistic regimes (Siviter et al., 2018b). As a systemic insecticide, sulfoxaflor, like neonicotinoids, can be present in the nectar and pollen of plants following treatment, meaning that foraging bees may be exposed either via the crop itself or through flowering weeds present in fields or orchards during spray (Botias et al., 2015; Kyriakopoulou et al., 2017). However, despite the similarity in mode of action between sulfoxaflor and neonicotinoids, the potential impact of sulfoxaflor exposure on bee learning and memory has not been tested.

In this study, we assay the impact of acute sulfoxaflor exposure on learning and memory in bees based on two paradigms through which previous authors have identified adverse effects of neonicotinoid exposure: a Proboscis Extension Reflex (PER) experiment (*Stanley, Smith & Raine, 2015b*; *Siviter et al., 2018b*) and a Radial Arm Maze-based assay (RAM; *Samuelson et al., 2016*). These paradigms are assays of (i) classical conditioning of olfactory stimuli and (ii) working memory (also known as short-term memory) respectively, and thus they may capture different aspects of foraging, although are unlikely to be mutually exclusive. For example, learning to discriminate between olfactory stimuli in a PER task

may emulate learning to discriminate between rewarding and non-rewarding flower species, while RAM performance assays retention of short-term task-relevant information such as the location of flowers that a bee has recently visited (*Foreman & Ermakova*, 1998; *Lihoreau*, *Chittka & Raine*, 2010; *Collett*, *Chittka & Collett*, 2013; *Samuelson et al.*, 2016). Exposure to certain neonicotinoids, and other non-neonicotinoid insecticides, has been shown to influence PER performance in both *Apis* and *Bombus* (*Williamson*, *Baker & Wright*, 2013; *Stanley*, *Smith & Raine*, 2015b; *Piiroinen & Goulson*, 2016; *Siviter et al.*, 2018b), while impacts on RAM performance have only been tested in bumblebees (*Samuelson et al.*, 2016). Given that sulfoxaflor and neonicotinoids both act as agonists of nicotinic acetylcholine receptors (NAChRs) (*Sparks et al.*, 2013), we predicted that sulfoxaflor exposure would have similar negative impacts on PER performance in *Apis* and *Bombus*, and RAM performance for *Bombus*.

## **METHODS: PER—EXPERIMENT 1**

#### Subjects and harnessing

Five bumblebee (*Bombus terrestris audax*) colonies, each with approximately 150 workers, were purchased (Koppert Ltd, Haverhill, UK) and moved into wooden colony boxes  $(28 \times 10 \times 18 \text{ cm})$  connected to flight arenas  $(100 \times 70 \times 50 \text{ cm})$  that contained an *ad libitum* supply of sucrose solution  $(50^{\circ} \text{ Brix})$  and pollen. Only individuals that had been observed foraging on the feeder within flight arenas were subsequently used in the experiment (*Martin, Fountain & Brown, 2018*). Previous studies suggest that bumblebees are more responsive when starved for a period of time (*Stanley, Smith & Raine, 2015b*), and consequently prior to all PER experiments involving bumblebees, we collected and harnessed all potential subjects before leaving them overnight, and testing them the following morning.

Returning foraging honey bees (*Apis mellifera*) were collected from the entrance of five hives from a research apiary at Royal Holloway University of London. Honeybee mortality is high when individuals are harnessed for a sustained period of time, and as a result we collected and harnessed honeybees in the same day, leaving them for one hour after harnessing, before randomly assigning them to a treatment group (see below) and conducting the experiment. Bumblebees and honeybees were tested on different days, and on any single test day, sixteen to forty bumblebees and honeybees were collected and harnessed.

#### Insecticide exposure

Sulfoxaflor has been developed for a range of different crops, including as a seed treatment for bee attractive crops, but its most common application is currently as a foliar spray (*Centner, Brewer & Leal, 2018*). Foliar spray applications result in short-term bursts of high insecticide residues in the nectar of sprayed crops (*United States Environmental Protection Agency, 2016*) and any concurrently flowering weeds. We thus based our estimates for acute exposure on data for the residue levels found in honeybee-collected nectar of cotton sprayed with sulfoxaflor from an Environmental Protection Agency (EPA) study, which demonstrated that over an 11 day period nectar concentrations ranged from 5.41–46.97 ppb (United States Environmental Protection Agency 2016; application rate: 0.045 pounds (0.020 kg) of active ingredient per acre, applied twice). We derived our sulfoxaflor treatments from a stock solution of 1 g dm<sup>-3</sup> sulfoxaflor (Greyhound Chromatography and Allied Chemicals) in acetone, which was combined with sucrose solution (50° Brix) to make three treatment groups: 2.4  $\mu$ g dm<sup>-3</sup> (2.4 ppb), 10  $\mu$ g dm<sup>-3</sup> (10 ppb), 250  $\mu$ g dm<sup>-3</sup>(250 ppb; positive control) and the negative control (sucrose with acetone only). Before training, we placed each bee horizontally (held in place with modelling clay) and pipetted a 10 $\mu$ l droplet of sucrose solution containing the randomly-assigned treatment solution onto a plastic surface, from which the bees could feed. Bees that did not immediately drink were encouraged to extend their proboscis by antennal stimulation with sucrose. Bees that did not consume the full quantity of sucrose solution were not used in the experiment (excluded bumblebees N = 55, control = 13, 2.4 ppb = 16, 10 ppb = 16, 250 ppb = 10; honeybees N = 17, control = 2, 2.4 ppb = 6, 10 ppb = 5, 250 ppb = 4). After feeding, the bees were placed upright and left for an hour (*Stanley, Smith & Raine, 2015b*).

#### **Training protocol**

We used an absolute conditioning proboscis extension reflex (PER) procedure in which lavender scent (conditioned stimulus; CS) was forward paired with antennal stimulation by sucrose solution (unconditioned stimulus; US; 50° Brix). The subjects were placed three cm away from the odour tube that contained filter paper soaked in 4  $\mu$ l of the lavender essential oil. A programmable logic controller computer was used to blow a constant stream of air containing the odours towards the subjects from the odour tube. The odour tube was replaced every 20–30 trials to ensure that the odour was consistently strong throughout conditioning. Bees were exposed to 5 s of clean airflow (no odour), followed by 10 s of the odour. Six seconds after the start of odour exposure, the subject was presented with 0.8  $\mu$ l of untreated sucrose solution (50° Brix) from a syringe. A positive response was recorded if the bee extended its proboscis in the first six seconds of odour presentation, before antennal stimulation with the US, and was always rewarded by immediate delivery of the sucrose solution. In the event of a negative response, we additionally recorded whether the bee responded to the antennal stimulation (to ascertain that the subject was motivated to extend its proboscis). Each subject received fifteen trials with an inter-trial interval of approximately 12 min. To ensure that the bees were learning about the odour and not other aspects of the experimental protocol, three non-scented probe trials were randomly distributed between the 5th and 15th learning trials. Bees that responded to the unscented stimulus in any probe trial were not included in the analysis (excluded bumblebees n = 10; honeybees n = 1). Each animal thus received 18 trials in total (15 test trials and 3 probe trials).

Medium- and long-term memory tests, whereby the subjects were presented with the conditioned odour in isolation for a single trial, were conducted with the same subjects 3 h and 24 h after the last learning trials, respectively. Once the experiment was finished, bees were frozen and their size recorded by measuring thorax width with electronic callipers (Mitutoyo), three times, from which a mean value was taken. We recorded size because

it may influence the rate at which the insecticide is absorbed; larger bees empty their gut at a faster rate (*Fournier et al., 2014*) and previous studies have correspondingly found size-dependent effects of acute insecticide exposure on cognition (*Samuelson et al., 2016*).

In total, we tested 240 bumblebees and 174 honeybees. Bees that did not extend their proboscis in response to antennal sucrose stimulation in at least 5 learning trials were not used (bumblebee N = 64, control = 17, 2.4 ppb = 14, 10 ppb = 16, 250 ppb = 17; honeybee N = 6, control = 1, 2.4 ppb = 1, 10 ppb = 2, 250 ppb = 1). A further 3 bumblebees were removed from the experiment because they extended their proboscis before the odour was presented. Five bumblebees died, as did 46 honeybees. One bumblebee was harnessed poorly and thus not included, as were 10 honeybees. This resulted in final sample sizes of 102 bumblebees and 94 honeybees (bumblebees: control = 23, 2.4 ppb = 26, 10 ppb = 24, 250 ppb = 29; honeybees: control = 29, 2.4 ppb = 22, 10 ppb = 22, 250 ppb = 21).

#### Statistical analysis

We followed an information theoretic model selection approach. The initial model set included a full model and all subsets, including a null model that contained solely the intercept and "Colony" as a random factor. We selected a 95% confidence set of models based on Akaike weights derived from AICc values. In cases where the 95% confidence set contained more than one model, the models were averaged (*Burnham & Anderson, 2002*) (including the null if it was included within the confidence set) to produce parameter estimates and 95% confidence intervals. Data collected for bumblebees and honeybees were analysed separately due to potential differences between the species (see *Siviter et al., 2018b*).

Following *Stanley, Smith & Raine (2015b)*, we analysed three dependent variables to identify sulfoxaflor effects on PER performance: (i) whether the bee responded to the CS in the absence of antennal stimulation (hereafter: "positive response") in at least one trial overall (ii) the total number of positive responses (hereafter learning level) from bees that learnt the association, and (iii) the trial that the bee first exhibited a positive response. We used generalised linear mixed effect models with binomial or Poisson error structures, or mixed effect Cox models, respectively, where treatment, bee size and their interaction were specified as fixed factors, and colony as a random factor (see Tables S1 & S2). For medium-and long-term memory, we analysed whether or not the bee exhibited a positive response to the CS following the same method (binomial error structure). We used the packages, lme4 (*Bates et al., 2015*), MuMin (*Barton, 2016*), Coxme (*Therneau, 2018*), Hmisc (*Harrell & Dupont, 2018*) and pscl (*Jackman, 2017*).

# **METHODS: RAM—EXPERIMENT 2**

#### **Subjects**

Seven bumblebee colonies (*B. terrestris audax*), each with approximately 150 workers, were obtained from Biobest (Agralan Ltd, Swindon, Wiltshire, UK) and upon arrival each was transferred into a plastic bipartite nest box ( $28 \times 16 \times 10.5$  cm, with a central divider that allowed access between compartments). When transferring bees into the nest box individual bees were tagged with unique number disks, allowing the identification of individuals. During experiments, the nest box was attached to the radial arm maze (RAM;

description below), with access controlled using sliding trap-doors. When the bees were not being tested, gravity feeders were placed in the RAM with an *ad libitum* supply of 43° Brix sucrose solution. Colonies were provided with approximately 7 grams of pollen in the nest box 3 times a week. Colonies were used in succession rather than simultaneously, and newly emerged bees were tagged daily throughout the experiment.

#### Radial arm maze

A radial arm maze classically consists of 8 arms, each of which contains a hidden food reward (Foreman & Ermakova, 1998). Animals forage within the maze and search for the food rewards, whilst avoiding re-visiting arms that they have already depleted, and Samuelson et al. (2016) have previously confirmed that bumblebees use working memory to minimize such revisits. We based our design on the set-up used by Samuelson et al. (2016) but modified their original vertical design to create a horizontal version. The aim of this modification was to reduce reliance on learnt movement rules by forcing subjects to return to the centre of the maze between choices, as is usually the case for rodent versions of the RAM (Olton & Samuelson, 1976; Foreman & Ermakova, 1998). Our horizontal maze was constructed from acrylic plastic, sealed together with non-toxic grey silicone (Bondit). Each of the 8 arms contained a removable platform  $(7.2 \times 2.6 \times 0.6 \times 10^{-1})$  upon which the bees could land to access a small hole in the wall. By extending the proboscis through this hole, bees could access a sucrose reward (43° Brix) that was not visible from the platform (volume varied between stages; see below). After visitation, the platform could be rapidly replaced with a clean alternative to prevent the use of scent marks to identify visited arms. The availability of visual global landmarks (often a view of the laboratory) has been shown to contribute to performance in a RAM for rodents and other animals (Foreman & Ermakova, 1998; Wilkinson, Chan & Hall, 2007), but (a) our laboratory regularly changes in appearance and (b) light control was important for our video software. Thus, our maze walls were opaque, but papered with a black and white panoramic photo of the laboratory to allow bees to orientate.

#### Stage 1—Group training

The objective of this stage was to identify motivated foragers. Each morning before testing, the RAM was set up with 10  $\mu$ l 43° Brix sucrose solution on each landing platform. All bees were then allowed into the RAM to forage on the landing platforms (platforms were continuously reloaded with sucrose solution when drained). Only bees that were observed foraging within the maze at this stage (by inserting the proboscis into the holes at the end of each arm) proceeded to Stage 2 (Individual training).

#### Stage 2—Individual training

The objective of the individual training stage was for bees to learn the win-shift nature of the RAM task, over the course of 10 training bouts. During each bout, bees were required to visit all eight artificial platforms and then return to the nest box to empty their crop. At the onset of each bout, each platform contained 10  $\mu$ l of sucrose solution (20  $\mu$ l for the first bout, to increase motivation). Rewards were not refilled after visitation, but landing platforms were replaced with identical but clean replacements. Once the bee found the

final reward, we increased the amount of sucrose solution in that arm (from outside the maze) so that the bee's crop was full, encouraging her to return to the nest box. Choices in the RAM were recorded as either: Correct –feeding from platforms that had not yet been visited, or Incorrect- attempting to feed from platforms that had already been depleted.

If a bee attempted to return to the nest box three times prior to visiting all landing platforms, or if the trial exceeded 20 min, the bee was permitted to return to the nest box. As with *Samuelson et al. (2016)*, each bee completed 10 training bouts.

#### Stage 3—Pesticide exposure

Our pesticide exposure regime differed from that used in the PER regime because our RAM experiment was designed to allow direct comparison with the results described by (Samuelson et al., 2016) for thiamethoxam. Samuelson et al. (2016) aimed to mimic the dosage received during one hour of foraging for nectar, whilst overcoming the problem that feeding on a large volume of sucrose may reduce a bee's motivation to participate in the RAM. To that end, bees were only fed half of the volume of nectar that would normally be consumed during such a foraging bout  $(0.5 \times 37.7 \text{ mg})$ , with a doubled concentration of sulfoxaflor. To allow for direct comparison, we followed the same approach here (and bumblebees thus received a higher dosage than those in the PER treatment groups described above). Each test subject was intercepted as it was returning to the RAM after emptying its crop following the 10th training bout. They were placed into a plastic beaker, and fed 18.85  $\mu$ l of sucrose solution from the randomly assigned treatment group. We included four treatment groups, intended to mimic foraging on crops with nectar containing either 0 ppb (control), 5  $\mu$ g dm<sup>-3</sup> (5 ppb), 10  $\mu$ g dm<sup>-3</sup> (10 ppb) or 250  $\mu$ g dm<sup>-3</sup> (250 ppb or positive control) of sulfoxaflor, so bees from each treatment group received 0, 0.045, 0.091 & 2.5 ng respectively. After consumption, the bees were held in the plastic beaker for 45 min before being returned to the nest (Samuelson et al., 2016). 60 bees were originally trained on the RAM but 2 failed to re-commence foraging after the exposure stage (Nvalues, control = 14, 5 ppb = 15, 10 ppb = 15, 250 ppb n = 14).

#### Stage 4—Test trial

Following exposure, the bees were presented with the exact set up they had experienced in the training phase of the experiment (phase 2) and tested one final time. After completing the task bees were collected and frozen and, at a later date, we measured their thorax width.

#### Statistical analysis

As with experiment 1, we used an information theoretic model selection approach when analysing each dependent variable and, as in previous work (*Olton & Samuelson, 1976*; *Foreman & Ermakova, 1998*; *Samuelson et al., 2016*), three different measures were chosen to assess performance; (i) total revisits to platforms which have been previously visited, (ii) the number of correct choices made before making a revisit and (iii) the proportion of correct choices in the first eight visits. For all dependent variables, treatment, bee size and the interaction between them were included as fixed factors with colony included as a random factor. To account for overdispersion, we used a generalised linear model with a negative binomial distribution error structure (glm.nb) to analyse total revisits, and a

generalised linear model (glm) with a Poisson distributed error structure to analyse the number of correct choices in the first 8 visits. A mixed effect cox model (coxme) was used to analyse correct choices before first revisit. All analyses were conducted in R studio (version 1.1.419) using the R packages lme4 (*Bates et al., 2015*), MuMin (*Barton, 2016*), Coxme (*Therneau, 2018*), AER (*Kleiber & Zeileis, 2008*), MASS (*Ripley & Venables, 2002*), Hmisc (*Harrell & Dupont, 2018*).

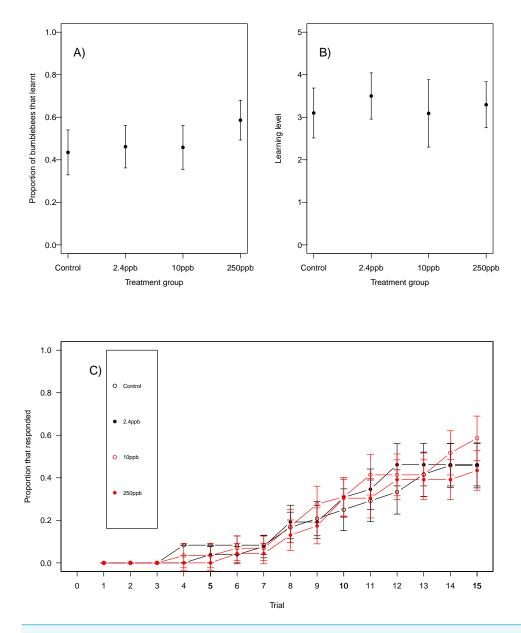
# **RESULTS: PER—EXPERIMENT 1**

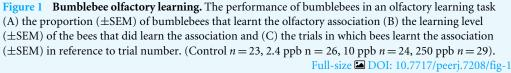
For our first measure of learning (production of at least one conditioned response to the stimulus), we found no evidence that acute sulfoxaflor exposure influenced bumblebees (Fig. 1A, glmer, 2.4 ppb parameter estimate (PE) = -0.00, 95% CI [-0.34 to 0.33]; 10 ppb PE = 0.00, 95% CI [-0.35 to 0.36]; 250 ppb PE = 0.05, 95% CI [-0.43 to 0.53]) or honeybees (Fig. 2A; glmer, 2.4 ppb PE = -1.30, 95% CI [-14.19 to 11.60; 10 ppb PE = -1.26, 95% CI [-14.82 to 12.31]; 250 ppb PE = -7.32, 95% CI [-53.10 to 38.45]). Learning level (number of positive responses) was also not influenced by sulfoxaflor exposure (bumblebees, Fig. 1B; glmer; wi (treatment) = 0.017; honeybees, Fig. 2B; glmer, 2.4 ppb PE = 1.18, 95% CI [-8.23 to 10.59]; 10 ppb PE = 1.05, 95% CI [-6.93 to 9.04]; 250 ppb PE = 0.31, 95% CI [-4.11 to 4.72]). Finally, there was no evidence to suggest that sulfoxaflor exposure influenced the speed at which either bumblebees or honeybees learnt the olfactory association (bumblebees, Fig. 1C, coxme, 2.4 ppb PE = -0.00, 95% CI [-0.93 to 0.78]; 10 ppb PE = -0.00, 95% CI [-0.91 to 0.87]; 250 ppb PE = 0.03, 95% CI [-0.39 to 1.22]; honeybees, Fig. 2C; coxme, 2.4 ppb PE = -0.11, 95% CI [-0.72 to 0.51]; coxme, 10 ppb PE = -0.02, 95% CI [-0.34 to 0.29]; coxme, 250 ppb PE = -0.01, 95% CI [-0.30 to 0.28]), suggesting no influence of acute sulfoxation exposure on olfactory conditioning performance in either species.

Similarly, there was no impact of sulfoxaflor exposure on either bumblebee or honeybee memory at 3 h after training (bumblebee; Fig. 3A; glmer, 2.4 ppb PE = 0.02, 95% CI [-0.59 to 0.63]; 10 ppb PE = -0.07, 95% CI [-0.98 to 0.83]; 250 ppb PE = 0.06, 95% CI [-0.62 to 0.75]; honeybee; Fig. 3C; *wi* (treatment) = 0.033) or at 24 h after training (bumblebee; Fig. 3B; *wi* (treatment) = 0.042; honeybee; Fig. 3D; glmer, 2.4 ppb PE = -0.39, 95% CI [-1.79 to 1.02]; 10 ppb PE = -0.36, 95% CI [-1.66 to 0.94]; 250 ppb PE = 0.04, 95% CI [-0.79 to 0.88]).

# **RESULTS: RAM—EXPERIMENT 2**

We found no statistical support for an effect of sulfoxaflor exposure on total revisits (Fig. 4A; glm.nb, 5 ppb treatment PE = 0.24, 95% CI [-0.56 to 1.05]; 10 ppb PE = 0.16, 95% CI [-0.46 to 0.79]; 250 ppb PE = 0.23, 95% CI [-0.55 to 1]) or on the proportion of correct choices in the first 8 visits of bumblebees following sulfoxaflor exposure (Fig. 4B glm, (*wi* (treatment) = 0.038). Similarly, we found no statistically significant effect of sulfoxaflor exposure on the number of correct choices before the first revisit (Fig. 5; coxme, 5ppb PE = 0.55, 95% CI [-0.54 to 1.64]; 10 ppb PE = 0.25, 95% CI [-0.48 to 0.98]; 250 ppb PE = 0.49, 95% CI [-0.52 to 1.51]), suggesting no impact of acute sulfoxaflor

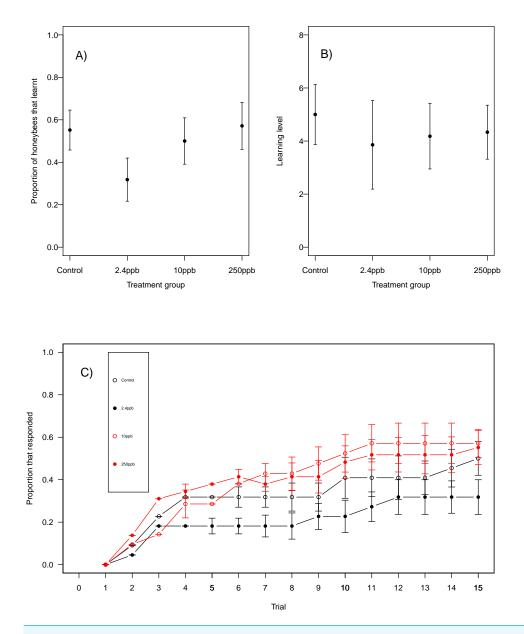




exposure on bumblebee working memory. Further analysis also suggested no impact on bumblebee behaviour (see Supplemental Information).

## DISCUSSION

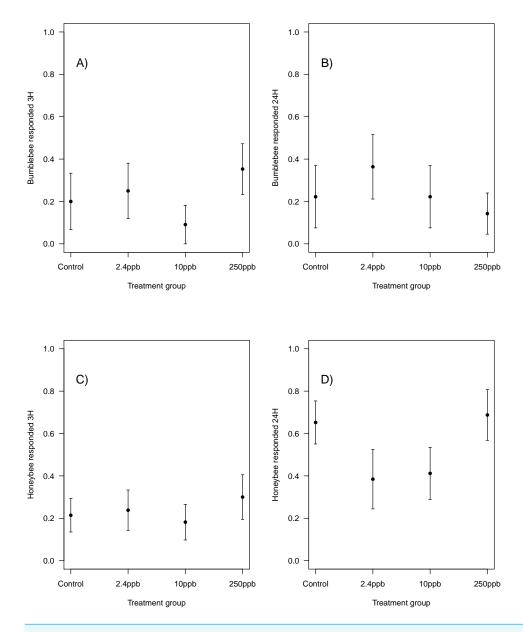
We found no evidence to suggest that acute sulfoxaflor exposure influenced bumblebee or honeybee olfactory conditioning or bumblebee working memory, even at the highest



**Figure 2** Honeybee olfactory learning. The performance of honeybees in an olfactory learning task: (A) The proportion ( $\pm$ SEM) of honeybees that learn the olfactory association (B) the learning level ( $\pm$ EM) of the bees that did learn the association (B) and (C) the trials in which bees learnt the association ( $\pm$ SEM) in reference to trial number. (Control *n* = 29, 2.4 ppb *n* = 22, 10 ppb *n* = 22, 250 ppb *n* = 21). Full-size  $\blacksquare$  DOI: 10.7717/peerj.7208/fig-2

concentrations of exposure tested (250 ppb). Given the range of dosages we tested, which included positive controls that far exceeded levels likely to be found in the field, it is unlikely that acute sulfoxaflor exposure in adult bees will influence cognition after environmental exposure, at least with regard to olfactory conditioning and working memory performance.

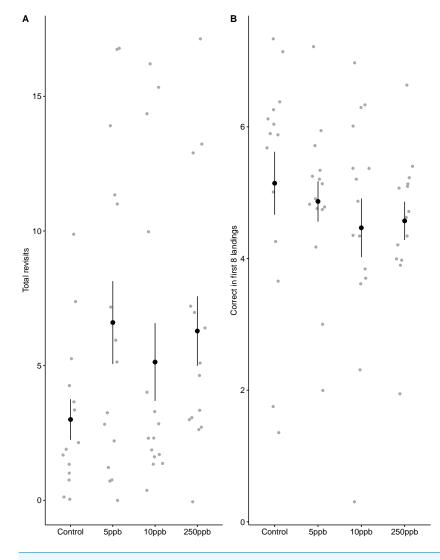
We used two experimental paradigms to investigate the impact of acute sulfoxaflor exposure on bee learning and memory. Although a wide variety of different paradigms can be used to assess bee cognition (*Bernadou et al., 2009; Zhang & Nieh, 2015*;



**Figure 3** Figure 3: Bumblebee and honeybee olfactory memory. The proportion of bumblebees and honeybees ( $\pm$ SEM) responding to the conditioned stimuli 3 hours (A & B) and 24 hours (C & D) after training had finished. (Bumblebee 3H, Control *n* = 10, 2.4 ppb *n* = 12, 10 ppb *n* = 11, 250 ppb *n* = 17; bumblebee 24H Control *n* = 9, 2.4 ppb *n* = 11, 10 ppb *n* = 9, 250 ppb *n* = 14; Honeybee 3H, Control *n* = 28, 2.4 ppb *n* = 21, 10 ppb *n* = 22, 250 ppb *n* = 20; honeybee 24H Control *n* = 23, 2.4 ppb *n* = 13, 10 ppb *n* = 17, 250 ppb *n* = 16).

Full-size DOI: 10.7717/peerj.7208/fig-3

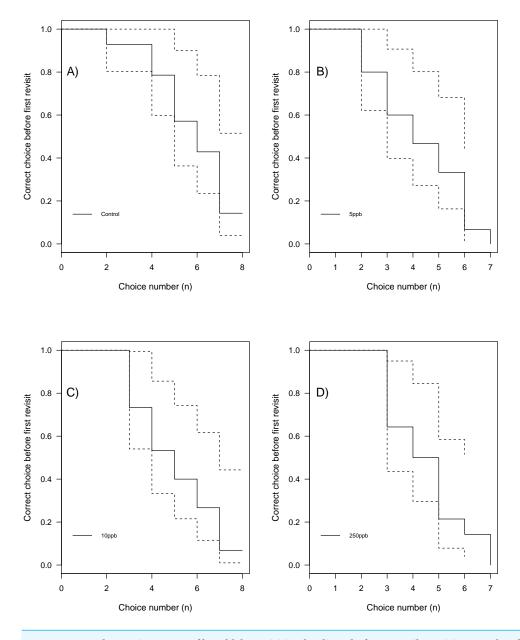
Lämsä et al., 2018; Muth, Francis & Leonard, 2019) we chose to use both PER and the RAM, in combination, as these paradigms allow us to consider the impact of sulfoxaflor exposure on working memory (also known as short-term memory), medium-term and long-term memory (*Menzel*, 2012). Interestingly, in both of these paradigms, the neonicotinoid thiamethoxam, one of the three neonicotinoids insecticides banned from

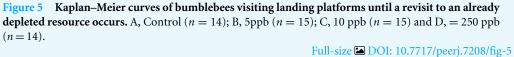


**Figure 4** Figure 4: Bumblebee performance on the radial arm maze. (A) the total number of revisits  $(\pm SE)$  to already depleted landing platforms and, (B) the mean number of correct landings  $(\pm SE)$  in the bees first 8 landings.

Full-size DOI: 10.7717/peerj.7208/fig-4

outdoor agricultural use within the European Union, has been shown to influence performance at comparable dosages (*Stanley, Smith & Raine, 2015b*; *Samuelson et al., 2016*). Both neonicotinoids and sulfoximine-based insecticide share the same mode of action, acting as selective agonists of Nicotinic Acetyl Choline Receptors (NAChRs) (*Zhu et al., 2011; Sparks et al., 2013*). Acute neonicotinoid exposure can inactivate the mushroom bodies of bee brains (*Palmer et al., 2013*), which are essential for learning and memory in bees (*Menzel, 2012*). The effects of sulfoxaflor exposure on bee neurology have not been explored, but could provide useful information in understanding why neonicotinoids, but not sulfoximine-based insecticides, influence bee cognition, at least under these experimental paradigms and dosages. Ultimately, sulfoxaflor could be used as a reference





substance to understand why some insecticides, which act on nicotinic acetyl choline receptors (NAChRs) have a negative impact on bee cognition, while others do not.

We tested the impact of acute sulfoxaflor exposure (rather than chronic exposure) on bee learning and memory. A recent meta-analysis showed that chronic insecticide exposure can have larger effects on bee memory than acute exposure for adult bees, and so we cannot rule out that more prolonged exposure would have identified an effect of sulfoxaflor exposure. However, an acute dosage potentially mimics the exposure regime of a foraging adult bee in the field more closely, because individuals may forage on a range of different crops and flowers in addition to the treated crop, over an extended period of time. Chronic exposure is nonetheless clearly relevant for larval brood, and the same meta-analysis highlighted that exposure as a larva is more likely to have a negative impact on bee learning than adult exposure (*Siviter et al., 2018b*). Larval exposure to thiamethoxam has been shown to influence synaptic density in the mushroom bodies of bee brains (*Peng & Yang, 2016*) and increase neural vulnerability to mitochondrial dysfunction (*Moffat et al., 2015*), which may be linked to documented effects of exposure on cognitive function (*Klein et al., 2017*). Thus, although our results show no effect of acute sulfoxaflor exposure on bumblebee or honeybee cognition, further research needs to be conducted to understand the potential impact of chronic exposure, both in adults and larvae. Furthermore, given the dearth of data on non-*Apis/Bombus* bees (*Siviter et al., 2018b*), researchers should prioritise assessing the impact of sulfoxaflor on non-social bees.

The hypothesis that negative effects of neonicotinoid exposure on bees are mediated in part by the widely-documented sub-lethal effects on learning and memory described above, which may impact upon bee foraging behaviour and thus potentially colony productivity, has received much attention (Klein et al., 2017; Siviter et al., 2018b). However, neonicotinoid insecticides have many other sub-lethal effects on bee behaviour and physiology (Wu et al., 2012; Laycock et al., 2012; Baron, Raine & Brown, 2017b; Baron et al., 2017a; Crall et al., 2018) and any causal link between reduced cognitive performance and foraging efficiency remains to be established, because data linking bee cognitive traits and foraging efficiency are difficult to collect. The evidence that does exist is contradictory. Raine & Chittka (2008) found a positive association between the nectar collection rate of workers allowed to forage outdoors, and the visual learning performance of their sisters from the same colony, but Evans, Smith & Raine (2017) found no correlation between individual visual learning performance and nectar collection rate. A better understanding of the relationship between bee cognitive traits and foraging efficiency is clearly important if we are to identify and mitigate against the sub-lethal impacts that underlie negative impacts of neonicotinoid insecticide exposure on bumblebee colony reproductive output (Whitehorn et al., 2012; Rundlöf et al., 2015; Woodcock et al., 2017). In contrast, our findings suggest that sub-lethal effects on learning and memory are unlikely to underlie the negative impacts of sulfoxaflor on colony reproductive output in bumblebees.

If memory and learning are unaffected by exposure, what other mechanisms might underlie the impact of sulfoxaflor on bumblebee colony fitness (*Siviter, Brown & Leadbeater, 2018a*)? While previous work on impacts of neonicotinoids on learning and memory (*Samuelson et al., 2016*; *Siviter et al., 2018b*) inspired the work reported here, these insecticides have been demonstrated to produce a range of sublethal impacts, beyond cognitive effects. These include reductions in food intake, foraging motivation, thermoregulatory activity, nursing behaviour, ovary development, and egg laying (*Laycock et al., 2012*; *Baron, Raine & Brown, 2017b*; *Lämsä et al., 2018*; *Crall et al., 2018*). Impacts of sulfoxaflor on bumblebee colony fitness appear to be driven by reduced worker production at the early stage of colony development (*Siviter, Brown & Leadbeater, 2018a*), but our results here suggest that this is unlikely to be due to impacts on worker learning or memory in food-related tasks. Consequently, we suggest that future work should focus on examining potential sub-lethal impacts on ovary development and egg laying, which could directly relate to reductions in worker production.

# **CONCLUSIONS**

Sulfoximine-based insecticides are becoming globally important, and sulfoxaflor is now registered for use in 81 countries, including a number of European Union member states (*European Commission, 2018*). Although mitigation measures can reduce the likelihood of pollinator exposure (*Centner, Brewer & Leal, 2018*), uptake of such measures varies widely across legislative regimes. Previous work with neonicotinoids demonstrated the importance of understanding sub-lethal effects of insecticides on bee health. Here we find no evidence for an impact of acute sulfoxaflor exposure on bee olfactory conditioning or bumblebee working memory, despite the occurrence of such impacts when using the same protocols with neonicotinoid exposure. This suggests that the impacts of sub-lethal exposure in learning and memory are unlikely to be the mechanism behind impacts of sulfoxaflor on colony reproductive success (*Siviter, Brown & Leadbeater, 2018a*). Further studies are needed to understand how, and under what conditions, sulfoxaflor may impact bee health. Such data will enable more informed regulatory and policy decisions on the future use of this insecticide in crops that attract bees.

# ACKNOWLEDGEMENTS

We would like to thank Ash Samuelson and Callum Martin for offering methodological advice.

# **ADDITIONAL INFORMATION AND DECLARATIONS**

#### Funding

Harry Siviter was supported by a Royal Holloway University of London Reid PhD Scholarship and by contributions from High Wycombe Beekeeper's Association. Elli Leadbeater's contribution was supported by the European Research Council (Starting Grant BeeDanceGap 638873; honeybee section) and The Leverhulme Trust (RGP-2016-444; RAM section). This project has received funding from the European Horizon 2020 research and innovation programme under grant agreement no.773921 & Biotechnology and Biological Sciences Research Council, Grant/Award Number:BB/N000668/1. The funders had no role in study design, data collection and analysis, decision to publish, or preparation of the manuscript.

#### **Grant Disclosures**

The following grant information was disclosed by the authors: Royal Holloway University. European Research Council: BeeDanceGap 638873. The Leverhulme Trust: RGP-2016-444. European Horizon 2020 research and innovation programme: 773921. Biotechnology and Biological Sciences Research Council: BB/N000668/1.

#### **Competing Interests**

The authors declare there are no competing interests.

#### **Author Contributions**

- Harry Siviter conceived and designed the experiments, performed the experiments, analyzed the data, contributed reagents/materials/analysis tools, prepared figures and/or tables, authored or reviewed drafts of the paper, approved the final draft.
- Alfie Scott performed the experiments, authored or reviewed drafts of the paper, approved the final draft.
- Grégoire Pasquier and Christopher D. Pull contributed reagents/materials/analysis tools, approved the final draft.
- Mark J.F. Brown and Ellouise Leadbeater conceived and designed the experiments, authored or reviewed drafts of the paper, approved the final draft.

#### **Data Availability**

The following information was supplied regarding data availability:

Siviter, Harry. 2019. "No Evidence for Negative Impacts of Acute Sulfoxaflor Exposure on Bee Olfactory Learning or Working Memory." OSF. July 18. https://osf.io/ax8tv/.

#### **Supplemental Information**

Supplemental information for this article can be found online at http://dx.doi.org/10.7717/ peerj.7208#supplemental-information.

# REFERENCES

- Aizen MA, Harder LD. 2009. The global stock of domesticated honey bees is growing slower than agricultural demand for pollination. *Current Biology* 19:915–918
   DOI 10.1016/j.cub.2009.03.071.
- Arce AN, David TI, Randall EL, Ramos Rodrigues A, Colgan TJ, Wurm Y, Gill RJ.
   2017. Impact of controlled neonicotinoid exposure on bumblebees in a realistic field setting. *Journal of Applied Ecology* 54:1199–1208 DOI 10.1111/1365-2664.12792.
- Arce AN, Ramos Rodrigues A, Yu J, Colgan TJ, Wurm Y, Gill RJ. 2018. Foraging bumblebees acquire a preference for neonicotinoid-treated food with prolonged exposure. *Proceedings of the Royal Society B: Biological Sciences* 285:20180655 DOI 10.1098/rspb.2018.0655.
- Baron GL, Jansen VAA, Brown MJF, Raine NE. 2017a. Pesticide reduces bumblebee colony initiation and increases probability of population extinction. *Nature Ecology ☆ Evolution* 1:1308–1316 DOI 10.1038/s41559-017-0260-1.
- Baron GL, Raine NE, Brown MJF. 2017b. General and species-specific impacts of a neonicotinoid insecticide on the ovary development and feeding of wild bumblebee queens. *Proceedings of the Royal Society B: Biological Sciences* 284:20170123 DOI 10.1098/rspb.2017.0123.

- **Barton K. 2016.** MuMIn: multi-model inference. R package version 1.15.6. *Available at https://cran.r-project.org/package=MuMIn.*
- Bates D, Mächler M, Bolker B, Walker S. 2015. Fitting linear mixed-effects models using lme4. *Journal of Statistical Software* 67(1):51 DOI 10.18637/jss.v067.i01.
- Bernadou A, Démares F, Couret-Fauvel T, Sandoz JC, Gauthier M. 2009. Effect of fipronil on side-specific antennal tactile learning in the honeybee. *Journal of Insect Physiology* 55:1099–1106 DOI 10.1016/j.jinsphys.2009.08.019.
- Biesmeijer JC, Roberts SPM, Reemer M, Ohlemüller R, Edwards M, Peeters T, Schaffers AP, Potts SG, Kleukers R, Thomas CD, Settele J, Kunin WE. 2006. Parallel declines in pollinators and insect-pollinated plants in Britain and the Netherlands. *Science* 313:351–354 DOI 10.1126/science.1127863.
- Botias C, David A, Horwood J, Abdul-sada A, Nicholls E, Hill E, Goulson D.
  2015. Neonicotinoid residues in wild flowers, a potential route of chronic exposure for bees. *Environmental Science and Technology* 49:12731–12740 DOI 10.1021/acs.est.5b03459.
- Brown MJF, Dicks LV, Paxton RJ, Baldock KCR, Barron AB, Chauzat M-P, Freitas BM, Goulson D, Jepsen S, Kremen C, Li J, Neumann P, Pattemore DE, Potts SG, Schweiger O, Seymour CL, Stout JC. 2016. A horizon scan of future threats and opportunities for pollinators and pollination. *PeerJ* 4:e2249 DOI 10.7717/peerj.2249.
- Brown MJF, Paxton RJ. 2009. The conservation of bees: a global perspective. *Apidologie* 40:410–416 DOI 10.1051/apido/2009019.
- **Burnham KP, Anderson DR. 2002.** *Model selection and multimodel inference: a practical information-theoretic approach.* 2nd edition. New York: Springer-Verlag.
- Cameron SA, Lozier JD, Strange JP, Koch JB, Cordes N, Solter LF, Griswold TL. 2011. Patterns of widespread decline in North American bumble bees. *Proceedings* of the National Academy of Sciences of the United States of America 108:662–667 DOI 10.1073/pnas.1014743108.
- **Centner TJ, Brewer B, Leal I. 2018.** Reducing damages from sulfoxaflor use through mitigation measures to increase the protection of pollinator species. *Land Use Policy* **75**:70–76 DOI 10.1016/j.landusepol.2018.03.016.
- **Colla S, Packer L. 2008.** Evidence for decline in eastern North American bumblebees (Hymenoptera: Apidae), with special focus on *Bombus affinis* Cresson. *Biodiversity and Conservation* **17**:1379–1391 DOI 10.1007/s10531-008-9340-5.
- Collett M, Chittka L, Collett TS. 2013. Spatial memory in insect navigation. *Current Biology* 23:R789–R800 DOI 10.1016/j.cub.2013.07.020.
- Crall JD, Switzer CM, Oppenheimer RL, Ford Versypt AN, Dey B, Brown A, Eyster M, Guérin C, Pierce NE, Combes SA, De Bivort BL. 2018. Neonicotinoid exposure disrupts bumblebee nest behavior, social networks, and thermoregulation. *Science* 362:683–686 DOI 10.1126/science.aat1598.
- **European Commission. 2018.** EU Pesticides database. Available at http://ec.europa.eu/ food/plant/pesticides/eu-pesticides-database/public/?event=activesubstance.detail& language=EN&selectedID=2282 (accessed on 15 May 2018).

- **Evans LJ, Smith KE, Raine NE. 2017.** Fast learning in free-foraging bumble bees is negatively correlated with lifetime resource collection. *Scientific Reports* 7:496 DOI 10.1038/s41598-017-00389-0.
- Feltham H, Park K, Goulson D. 2014. Field realistic doses of pesticide imidacloprid reduce bumblebee pollen foraging efficiency. *Ecotoxicology* 23:317–323 DOI 10.1007/s10646-014-1189-7.
- **Fijen TPM, Scheper JA, Boom TM, Janssen N, Raemakers I, Kleijn D. 2018.** Insect pollination is at least as important for marketable crop yield as plant quality in a seed crop (ed R Irwin). *Ecology Letters* **21**:1704–1713 DOI 10.1111/ele.13150.
- **Fischer J, Müller T, Spatz A-K, Greggers U, Grünewald B, Menzel R. 2014.** Neonicotinoids interfere with specific components of navigation in honeybees (ed D Naug). *PLOS ONE* **9(3)**:e91364 DOI 10.1371/journal.pone.0091364.
- Foreman N, Ermakova I. 1998. In: Foreman N, Gillett R, eds. *Handbook of spatial research paradigms and methodologies*. London: Psychology Press.
- Fournier A, Rollin O, Le Féon V, Decourtye A, Henry M. 2014. Crop-emptying rate and the design of pesticide risk assessment schemes in the honey bee and wild bees (Hymenoptera: Apidae). *Journal of Economic Entomology* 107:38–46 DOI 10.1603/EC13087.
- Gill RJ, Raine NE. 2014. Chronic impairment of bumblebee natural foraging behaviour induced by sublethal pesticide exposure. *Functional Ecology* 28:1459–1471 DOI 10.1111/1365-2435.12292.
- Gill RJ, Ramos-Rodriguez O, Raine NE. 2012. Combined pesticide exposure severely affects individual- and colony-level traits in bees. *Nature* 491:105–108 DOI 10.1038/nature11585.
- Godfray HCJ, Blacquiere T, Field LM, Hails RS, Petrokofsky G, Potts SG, Raine NE, Vanbergen AJ, McLean AR. 2014. A restatement of the natural science evidence base concerning neonicotinoid insecticides and insect pollinators. *Proceedings of the Royal Society B: Biological Sciences* 281:20140558–20140558 DOI 10.1098/rspb.2014.0558.
- Godfray HCJ, Blacquière T, Field LM, Hails RS, Potts SG, Raine NE, Vanbergen AJ, McLean AR. 2015. A restatement of recent advances in the natural science evidence base concerning neonicotinoid insecticides and insect pollinators. *Proceedings of the Royal Society B: Biological Sciences* 282:20151821 DOI 10.1098/rspb.2015.1821.
- Goulson D, Nicholls E, Botias C, Rotheray EL. 2015. Bee declines driven by combined stress from parasites, pesticides, and lack of flowers. *Science* 347:1255957 DOI 10.1126/science.1255957.
- Harrell FE, Dupont C. 2018. Hmisc: Harrell miscellaneous. R package version 4.1-1. Available at https://cran.r-project.org/package=Hmisc.
- Henry M, Béguin M, Requier F, Rollin O, Odoux J, Aupinel P, Aptel J, Tchamitchian S, Decourtye A. 2012. A common pesticide decreases foraging success and survival in honey bees. *Science* 336(6079):348–350 DOI 10.1126/science.1215039.
- Jackman S. 2017. pscl: classes and methods for R developed in the political science computational laboratory. *Available at https://github.com/atahk/pscl/*.

- Kerr JT, Pindar A, Galpern P, Packer L, Potts SG, Roberts SM, Rasmont P, Schweiger O, Colla SR, Richardson LL, Wagner DL, Gall LF, Sikes DS, Pantoja A. 2015.
   Climate change impacts on bumblebees converge across continents. *Science* 349(6244):177–180 DOI 10.1126/science.aaa7031.
- Kessler SC, Tiedeken EJ, Simcock KL, Derveau S, Mitchell J, Softley S, Radcliffe A, Stout JC, Wright GA. 2015. Bees prefer foods containing neonicotinoid pesticides. *Nature* 521:74–76 DOI 10.1038/nature14414.

Kleiber C, Zeileis A. 2008. Applied econometrics with R. New York: Springer-Verlag.

- Klein S, Cabirol A, Devaud J-M, Barron AB, Lihoreau M. 2017. Why bees are so vulnerable to environmental stressors. *Trends in Ecology and Evolution* **32**:268–278 DOI 10.1016/j.tree.2016.12.009.
- Kyriakopoulou K, Kandris I, Pachiti I, Kasiotis KM, Spyropoulou A, Santourian A, Kitromilidou S, Pappa G, Glossioti M. 2017. Collection and analysis of pesticide residue data for pollen and nectar –Final Report. EFSA Supporting Publications, 14.
- Lämsä J, Kuusela E, Tuomi J, Juntunen S, Watts PC. 2018. Low dose of neonicotinoid insecticide reduces foraging motivation of bumblebees. *Proceedings of the Royal Society B: Biological Sciences* 285:20180506 DOI 10.1098/rspb.2018.0506.
- Laycock I, Lenthall KM, Barratt AT, Cresswell JE. 2012. Effects of imidacloprid, a neonicotinoid pesticide, on reproduction in worker bumble bees (*Bombus terrestris*). *Ecotoxicology* 21:1946–1946 DOI 10.1007/s10646-012-0974-4.
- Lihoreau M, Chittka L, Raine NE. 2010. Travel optimization by foraging bumblebees through readjustments of traplines after discovery of new feeding locations. *The American Naturalist* 176:744–757 DOI 10.1086/657042.
- Main AR, Webb EB, Goyne KW, Mengel D. 2018. Neonicotinoid insecticides negatively affect performance measures of non-target terrestrial arthropods: a meta-analysis. *Ecological Applications* 28:1232–1244 DOI 10.1002/eap.1723.

Martin CD, Fountain MT, Brown MJF. 2018. Bumblebee olfactory learning affected by task allocation but not by a trypanosome parasite. *Scientific Reports* **8**:5809.

- Menzel R. 2012. The honeybee as a model for understanding the basis of cognition. *Nature Reviews Neuroscience* 13:758–768.
- Moffat C, Pacheco JG, Sharp S, Samson AJ, Bollan KA, Huang J, Buckland ST, Connolly CN. 2015. Chronic exposure to neonicotinoids increases neuronal vulnerability to mitochondrial dysfunction in the bumblebee (*Bombus terrestris*). *FASEB Journal* 29:2112–2119 DOI 10.1096/fj.14-267179.
- Muth F, Francis JS, Leonard AS. 2019. Modality-specific impairment of learning by a neonicotinoid pesticide. *Biology Letters* 15:Article 20190359 DOI 10.1098/rsbl.2019.0359.
- Muth F, Leonard AS. 2019. A neonicotinoid pesticide impairs foraging, but not learning, in free-flying bumblebees. *Scientific Reports* 9:4764 DOI 10.1038/s41598-019-39701-5.
- **Olton DS, Samuelson RJ. 1976.** Remembrance of places passed: spatial memory in rats. *Journal of Experimental Psychology: Animal Behavior Processes* **2**:97–116.

- Palmer MJ, Moffat C, Saranzewa N, Harvey J, Wright GA, Connolly CN. 2013. Cholinergic pesticides cause mushroom body neuronal inactivation in honeybees. *Nature Communications* 4:1634–1638 DOI 10.1038/ncomms2648.
- Peng Y, Yang E. 2016. Sublethal dosage of imidacloprid reduces the microglomerular density of honey bee mushroom bodies. *Scientific Reports* 6:19298 DOI 10.1038/srep19298.
- **Piiroinen S, Goulson D. 2016.** Chronic neonicotinoid pesticide exposure and parasite stress differentially affects learning in honeybees and bumblebees. *Proceedings of the Royal Society B: Biological Sciences* **283**:20160246 DOI 10.1098/rspb.2016.0246.
- Potts SG, Roberts SPM, Dean R, Marris G, Brown MA, Jones R, Neumann P, Settele J. 2010. Declines of managed honey bees and beekeepers in Europe. *Journal of Apicultural Research* 49:15–22 DOI 10.3896/IBRA.1.49.1.02.
- Rader R, Bartomeus I, Garibaldi LA, Garratt MPD, Howlett BG, Winfree R, Cunningham SA, Mayfield MM, Arthur AD, Andersson GKS, Bommarco R, Brittain C, Carvalheiro LG, Chacoff NP, Entling MH, Foully B, Freitas BM, Gemmill-Herren B, Ghazoul J, Griffin SR, Gross CL, Herbertsson L, Herzog F, Hipólito J, Jaggar S, Jauker F, Klein A-M, Kleijn D, Krishnan S, Lemos CQ, Lindström SAM, Mandelik Y, Monteiro VM, Nelson W, Nilsson L, Pattemore DE, de O. Pereira N, Pisanty G, Potts SG, Reemer M, Rundlöf M, Sheffield CS, Scheper J, Schüepp C, Smith HG, Stanley DA, Stout JC, Szentgyörgyi H, Taki H, Vergara CH, Viana BF, Woyciechowski M. 2016. Non-bee insects are important contributors to global crop pollination. *Proceedings of the National Academy of Sciences of the United States of America* 113:146–151 DOI 10.1073/pnas.1517092112.
- Raine NE, Chittka L. 2008. The correlation of learning speed and natural foraging success in bumble-bees. *Proceedings of the Royal Society B: Biological Sciences* 275(1636):803–808 DOI 10.1098/rspb.2007.1652.
- **Ripley BD, Venables WN. 2002.** *Modern applied statistics with S.* Fourth edition. New York: Springer.
- Rundlöf M, Andersson GKS, Bommarco R, Fries I, Hederström V, Herbertsson L, Jonsson O, Klatt BK, Pedersen TR, Yourstone J, Smith HG. 2015. Seed coating with a neonicotinoid insecticide negatively affects wild bees. *Nature* 521:77–80 DOI 10.1038/nature14420.
- Samuelson AE, Gill RJ, Brown MJF, Leadbeater E. 2018. Lower bumblebee colony reproductive success in agricultural compared with urban environments. *Proceedings of the Royal Society B: Biological Sciences* 285:20180807 DOI 10.1098/rspb.2018.0807.
- Samuelson EEW, Chen-Wishart ZP, Gill RJ, Leadbeater E. 2016. Effect of acute pesticide exposure on bee spatial working memory using an analogue of the radialarm maze. *Scientific Reports* 6:38957.
- Siviter H, Brown MJF, Leadbeater E. 2018a. Sulfoxaflor exposure reduces bumblebee reproductive success. *Nature* 561:109–112 DOI 10.1038/s41586-018-0430-6.
- Siviter H, Koricheva J, Brown MJF, Leadbeater E. 2018b. Quantifying the impact of pesticides on learning and memory in bees (ed M Pocock). *Journal of Applied Ecology* 55:2812–2821 DOI 10.1111/1365-2664.13193.

- Sparks TC, Watson GB, Loso MR, Geng C, Babcock JM, Thomas JD. 2013. Sulfoxaflor and the sulfoximine insecticides: Chemistry, mode of action and basis for efficacy on resistant insects. *Pesticide Biochemistry and Physiology* 107:1–7 DOI 10.1016/j.pestbp.2013.05.014.
- Stanley DA, Garratt MPD, Wickens JB, Wickens VJ, Potts SG, Raine NE. 2015a. Neonicotinoid pesticide exposure impairs crop pollination services provided by bumblebees. *Nature* **528**:548–550 DOI 10.1038/nature16167.
- **Stanley DA, Smith KE, Raine NE. 2015b.** Bumblebee learning and memory is impaired by chronic exposure to a neonicotinoid pesticide. *Scientific Reports* **5**:16508 DOI 10.1038/srep16508.
- **Therneau TM. 2018.** coxme: mixed effects Cox models. R package version 2.2-7. *Available at https://cran.r-project.org/package=coxme*.
- Tsvetkov N, Samson-Robert O, Sood K, Patel HS, Malena DA, Gajiwala PH, Maciukiewicz P, Fournier V, Zayed A. 2017. Chronic exposure to neonicotinoids reduces honey bee health near corn crops. *Science* **356(6345)**:1395–1397 DOI 10.1126/science.aam7470.
- **United States Environmental Protection Agency. 2016.** 2016 Addendum to the Environmental Fate and Ecological Risk Assessment for Sulfoxaflor Registration. Washington, D.C.: EPA.
- Whitehorn PR, O'Connor S, Wackers FL, Goulson D. 2012. Neonicotinoid pesticide reduces bumble bee colony growth and queen production. *Science* **336(6079)**:351–352 DOI 10.1126/science.1215025.
- Wilkinson A, Chan H-M, Hall G. 2007. Spatial learning and memory in the tortoise (*Geochelone carbonaria*). *Journal of Comparative Psychology* 121:412–418 DOI 10.1037/0735-7036.121.4.412.
- Williams PH, Osborne JL. 2009. Bumblebee vulnerability and conservation world-wide. *Apidologie* 40:367–387 DOI 10.1051/apido/2009025.
- Williamson SM, Baker DD, Wright GA. 2013. Acute exposure to a sublethal dose of imidacloprid and coumaphos enhances olfactory learning and memory in the honeybee *Apis mellifera. Invertebrate Neuroscience* 13:63–70 DOI 10.1007/s10158-012-0144-7.
- Winfree R, Aguilar R, Vázquez DP, Lebuhn G, Aizen MA. 2009. A meta-analysis of bees' responses to anthropogenic disturbance. *Ecology* **90**:2068–2076 DOI 10.1890/08-1245.1.
- Woodcock BA, Bullock JM, Shore RF, Heard MS, Pereira MG, Redhead J, Ridding L, Dean H, Sleep D, Henrys P, Peyton J, Hulmes S, Hulmes L, Sárospataki M, Saure C, Edwards M, Genersch E, Knäbe S, Pywell RF. 2017. Country-specific effects of neonicotinoid pesticides on honey bees and wild bees. *Science* 356:1393–1395 DOI 10.1126/science.aaa1190.
- Woodcock BA, Isaac NJB, Bullock JM, Roy DB, Garthwaite DG, Crowe A, Pywell RF.
   2016. Impacts of neonicotinoid use on longterm population changes in wild bees in England. *Nature Communications* 7:12459 DOI 10.1038/ncomms12459.
- Wu JY, Smart MD, Anelli CM, Sheppard WS. 2012. Honey bees (*Apis mellifera*) reared in brood combs containing high levels of pesticide residues exhibit increased

susceptibility to *Nosema* (Microsporidia) infection. *Journal of Invertebrate Pathology* **109**:326–329 DOI 10.1016/j.jip.2012.01.005.

- Zhang E, Nieh JC. 2015. The neonicotinoid imidacloprid impairs honey bee aversive learning of simulated predation. *Journal of Experimental Biology* 218:3199–3205 DOI 10.1242/jeb.127472.
- Zhu Y, Loso MR, Watson GB, Sparks TC, Rogers RB, Huang JX, Gerwick BC, Babcock JM, Kelley D, Hegde VB, Nugent BM, Renga JM, Denholm I, Gorman K, Deboer GJ, Hasler J, Meade T, Thomas JD. 2011. Discovery and characterization of sulfoxaflor, a novel insecticide targeting sap-feeding pests. *Journal of Agricultural and Food Chemistry* 59:2950–2957 DOI 10.1021/jf102765x.